


Greater Brisbane Clinical School Clinical Immersion Allocations Year 3, 2026


Rachael Appleby (Coordinator, Work Integrated Learning)





Clinical Immersions

Information on the clinical immersion terms in Year 3 of the MD program





Immersion Order Preferencing

- In Year 3, students will rotate through five clinical immersion terms.
- You will have the opportunity to preference the order of your clinical immersion terms by preferencing the group as shown below.

Group	Term 1	Term 2	Term 3	Term 4	Term 5
1	Medicine	Mental HIth	Paediatrics	Surgery	O&G
2	Mental HIth	Paediatrics	Surgery	O&G	Medicine
3	Paediatrics	Surgery	O&G	Medicine	Mental HIth
4	Surgery	O&G	Medicine	Mental HIth	Paediatrics
5	O&G	Medicine	Mental HIth	Paediatrics	Surgery





Clinical Immersion Locations

- Students who can demonstrate extenuating circumstances may be afforded special consideration during the allocation process – location and order. See <u>Clinical Immersion Guidelines</u> for further details.
- Clinical immersions will primarily be located within your Learning Community.
 Where clinical immersion experiences are not available in your Learning
 Community, they will be scheduled at a facility that offers the appropriate opportunities to meet the learning outcomes.
- Students can view the immersion locations offered within each Learning Community here: https://medical-school.uq.edu.au/current-students/doctor-medicine-students/clinical-immersions





Key Dates

A summary of key dates is also available on the **Key Dates** webpage.

Task	Applications Open	Applications Close	Outcome Notified	
South LC – EOI to move LC	Students will be contact by South LC w/c 23 June			
 Special Consideration Medical Conditions Primary Carer Responsibilities (see Clinical Immersion Guidelines) 	23 June 2025	4 July 2025	11 July 2025	
Preferencing	14 July 2025	18 July 2025	30 July 2025	
Swap Period	31 July 2025	4 August 2025	8 August 2025	

All application/preferencing periods will open and close at MIDDAY on the relevant date.



Preferencing

How to preference for your Learning Community and clinical immersion term order in the placements system, InPlace.

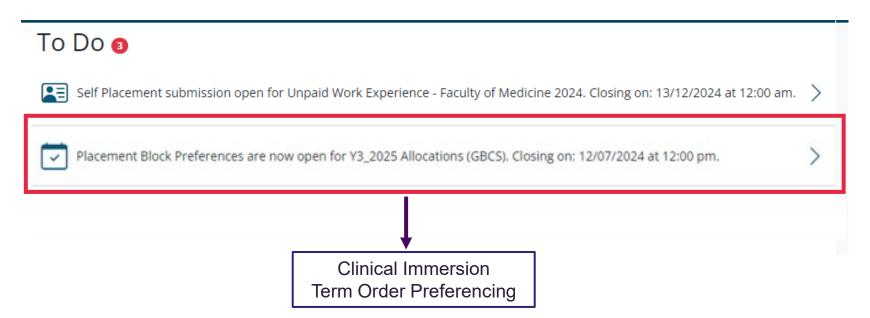




Preferencing – where to find it

You can find the preference links in the InPlace 'To Do' list at the bottom left corner of the home screen.

There will be two separate links: one for Learning Community preferencing and one for Clinical Immersion Term Order preferencing.

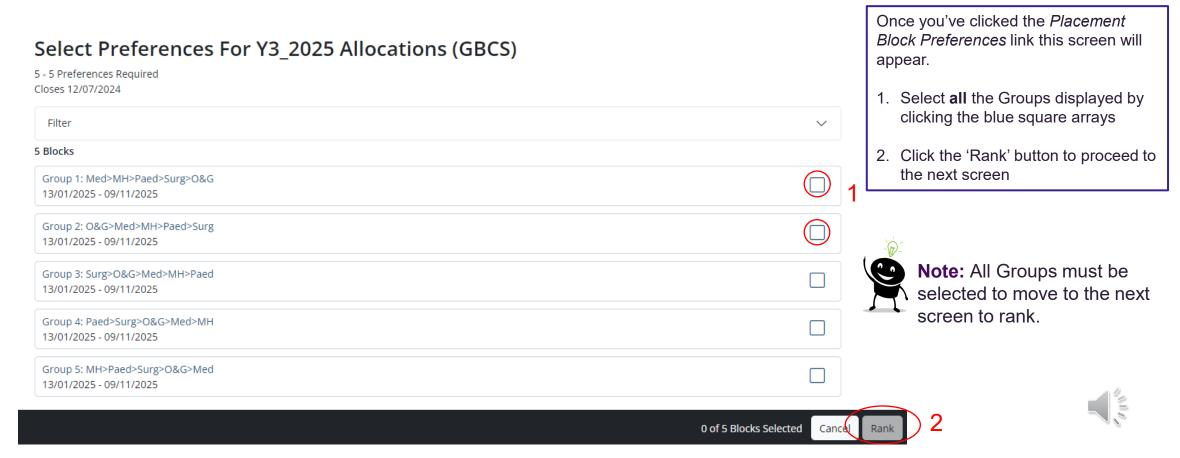






Preferencing Clinical Immersion Term Order

In InPlace, clinical immersion terms will be represented by their associated group number, therefore you will need to select based on the corresponding group.





Preferencing Clinical Immersion Term Order

Select the order of preference



- Arrange the clinical immersion term groups in your chosen preferencing order
- 2. Once happy with the order, click the 'submit preferences' button



Note: You can come back and change your preference order at any time until preferencing closes.

If you come back to modify your preferences it is important to note that they will be displayed in alphabetical order not the order you preferenced in.





Locating your Allocation

Where can I see my allocation?

Your allocations will be visible in the placement system, InPlace, in the *confirmed* pane once allocations are released to students.



Once allocations have been released to students, your allocated clinical immersions will appear in the 'Confirmed' pane on the Placement System Home screen



Contact

The Work Integrated Learning (WIL) Team

Faculty of Medicine

med.placements@uq.edu.au

CRICOS 00025B • TEQSA PRV12080

